# Homelite®

**HPHD40 POST HOLE DIGGER** 

#### **PRODUCT DESCRIPTION**





Figure 1



K Left hand grip

L Spark plug cap

O Gudgeon pin locator hole

M Starter grip
N Muffler

P Drive shaft

Q Gearbox

R Auger bit R Gudgeon & Cutter pins

#### LEGEND

- A Fuel tank
- B Throttle trigger
- C Engine switch
- D Throttle lock button
- E Trigger lock
  F Right hand grip
- G Fuel cap
- H Primer bulb
- Airbox cover
- J Choke lever

### **ADDING THE TOOL**

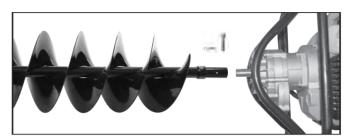




Figure 3

Figure 4

#### **STARTING INSTRUCTIONS**



























Figure 6

## **Homelite**<sup>®</sup>

**HPHD40 POST HOLE DIGGER** 

#### **OPERATION**





CORRECT OPERATING POSITIONS IS WITH POST HOLE DIGGER HANDLES BELLOW WAIST LEVEL

Figure 7a



Figure 7b



DO NOT OPERATE WITH HANDLES ABOVE WAIST LEVEL

Figure 8

#### **GEARBOX LUBRICATION**

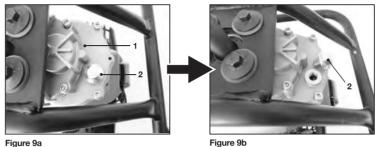


Figure 9b

#### **FUEL MIX RATIO**

50:1



#### **AIR FILTER**




Figure 10b

#### **SPARK PLUG**



Figure 11

## **SPARK ARRESTOR**




Figure 12

#### LEGEND

- 1 Gearbox
- 2 Gearbox lubrication inspection bolt
- 3 Airbox cover
- 4 Airbox lock knob
- 5 Air filter retainer
- 6 Air filter
- 7 Spark plug
- 8 Spark plug cap
- 9 Spark arrestor