

AlfrescoPlus





MEASURE YOUR SPACE

SELECT YOUR APPLIANCES




CHOOSE YOUR CABINETS

PICK YOUR COLOUR

STEP 4

STEP 3





STEP 1 Measure Your space



00000

0

DESIGN YOUR OUTDOOR KITCHEN AREA USING OUR MEASUREMENT AND GRID SYSTEM

ALFRESCOPLUS™ - THE OPTIONS ARE LIMITLESS

Your AlfrescoPlus™ outdoor kitchen can be made as small or as large as you like - to suit your alfresco area and your budget.

ALFRESCOPLUS™ OUTDOOR BBQ KITCHENS

The epitome of beauty and function rolled into one. We bring together market leading appliances, premium materials and award-winning services to make your Outdoor BBQ Kitchen more than just a dream.



PRE-PACKAGED FLATPACK ALFRESCOPLUS™ DIY RANGE

The AlfrescoPlus[™] Range makes it easy to get your outdoor BBQ kitchen setup. We've done the thinking for you, packing popular colour palettes with ready to go appliances making your install from start to finish achievable by the DIYer. The cupboard modules are all delivered in a flat pack form for easy transport.

ALFRESCOPLUS™ ALUMINIUM FRAME

The AlfrescoPlus[™] aluminium framing system provides the backbone of our outdoor kitchens. They harness the power of technological advances and engineering perfection, bringing together a patented cabinetry system that's unlike anything else on the market.

When combined with waterproof PVC panels, AlfrescoPlus™ aluminium extrusions join seamlessly, forming a rigid and robust cabinetry solution that is almost 4 times quicker to construct than traditional cabinetry.

Select your appliances

STEP 2

Australians love their barbecues and their outdoor lifestyles. Now with AlfrescoPlus[™] total commitment to excellence in quality, design and both technical innovation and standards, your outdoor space can be transformed into a desirable entertaining alfresco area.

IMPORTANT INSTALLATION INFORMATION

- 1. It is recommended that your AlfrescoPlus[™] Outdoor Kitchen is assembled, installed and positioned wholly or partially under cover. This will protect the unit from the elements and generally keep it cleaner.
- 2. When positioning the outdoor kitchen, it must conform to both State and Australian Standards. i.e. open ventilation and also distance to combustible surfaces. Refer to your BBQ instruction manual for more details.
- 3. LPG Installations if you choose to run your selected BBQ on LPG, it is essential that when you install the BBQ into your AlfrescoPlus[™] Outdoor Kitchen, you check the ventilation of the gas cylinder in the cabinet. A ventilation kit must be installed and, depending on your configuration, the kit may need to be installed in the side, back or door of your BBQ cabinet module. Contact AlfrescoPlus[™] on 1300 174 876 for assistance.
- 4. Using alternative BBQs to those available as part of the AlfrescoPlus[™] offer If the BBQs that are available do not suit your needs or you already have a BBQ that you would like to install in your AlfrescoPlus[™] Outdoor Kitchen, please leave your details at the Bunnings Special Orders Desk and AlfrescoPlus[™] will contact you and endeavour to meet your needs and design requirements with a custom designed BBQ module. Alternatively, you can call AlfrescoPlus[™] on 1300 174 876 for assistance.



GASMATE PLATINUM III 6 BURNER BUILT IN BBQ WITH SIDE BURNER BQ1080B - I/N: 3171291

To Suit: BBQ CABINET MODULE - 1530mm



MATADOR TITAN 4 BURNER BUILT IN BBQ WITH SIDE SEAR BURNER I/N: 3180874

To Suit: BBQ CABINET MODULE - 885mm



MATADOR BOSS 4 BURNER BUILT IN BBQ I/N: 3180787

To Suit: BBQ CABINET MODULE - 885mm



JUMBUCK COMET PLUS 4 BURNER BUILT IN BBQ HS-18JCG401-GB - I/N: 0036335 To Suit: BBQ CABINET MODULE - 885mm





MATADOR SINGLE DOOR 118L - STANDARD BAR FRIDGE MF118FVI - I/N: 3171041 505mm W x 505mm D x 850mm H



GASMATE PROFESSIONAL 120CM PRO OUTDOOR RANGEHOOD GRHM - I/N: 3171294 1200mm W x 800mm D



MATADOR

Î

MATADOR

Í



BEEFEATER 1100S 5 BURNER BUILT IN BBQ BD16355 - I/N: 0123915 To Suit: BBQ CABINET MODULE - 1075mm



MATADOR TITAN 6 BURNER BUILT IN BBQ WITH SIDE SEAR BURNER I/N: 3180876 To Suit: BBQ CABINET MODULE - 1045mm



MATADOR BOSS 6 BURNER BUILT IN BBQ I/N: 3180795 To Suit: BBQ CABINET MODULE - 1045mm



JUMBUCK COMET PLUS 6 BURNER BUILT IN BBQ HS-18JCG601-GB - I/N: 0036337 To Suit: BBQ CABINET MODULE - 1160mm



MATADOR DOUBLE DOOR 228L - STANDARD BAR FRIDGE **MF228FVI - I/N: 3171042** 905mm W x 505mm D x 850mm H



AlfrescoPlus™ patented Air Frame system, included with every BBQ module, provides a heat proof shield between the BBQ and cabinetry.



Gasmate

MATADOR







AIRFLOW AIR FRAME TECHNOLOGY SYSTEM

MATADOR

STEP 3

ourcabinets



BBQ MODULE



BBQ CABINET MODULE - 885mm 885mm W x 580mm D x 640 </> 660mm H

To Suit:	•		TITAN 4B BBQ
	•	MATADOR	BOSS 4B BBQ
	•	jumbuck	COMET PLUS 4B BBQ

ARCTIC WHITE	APBBM885W	I/N: 0119411
CADET GREY	APBBM885G	I/N: 0119412
BLACK ONYX	APBBM885B	I/N: 0119413

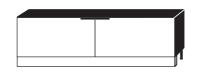


BBQ CABINET MODULE - 1045mm 1045mm W x 580mm D x 640 </> 660mm H

To Suit:	•	-	TITAN 6B BBQ
	•	Martin Data	BOSS 6B BBQ

CADET GREY BLACK ONYX

ARCTIC WHITE APBBM1045W I/N: 0119414 APBBM1045G I/N: 0119416 APBBM1045B I/N: 0119417



BBQ CABINET MODULE - 1160mm 1160mm W x 580mm D x 640 </> 660mm H

To Suit: • [membered] COMET PLUS 6B BBQ

ARCTIC WHITE APBBM1160W I/N: 0124827 CADET GREY BLACK ONYX

APBBM1160G I/N: 0124828 APBBM1160B I/N: 0124829



BBQ CABINET MODULE - 1075mm 1075mm W x 580mm D x 640 </> 660mm H

To Suit: • 1100S 5B BBQ

ARCTIC WHITE	APBBM1075W	I/N: 0119418
CADET GREY	APBBM1075G	I/N: 0119419
BLACK ONYX	APBBM1075B	I/N: 0119420



BBQ CABINET MODULE - 1530mm 1530mm W x 580mm D x 640 </> 660mm H

To Suit: • Gasmate, PLATINUM III 6B BBQ

ARCTIC WHITE	APBBM1530W	I/N: 0119421
CADET GREY	APBBM1530G	I/N: 0119422
BLACK ONYX	APBBM1530B	I/N: 0119424

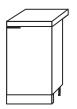
There are single and double sink, fridge and storage modules in the AlfrescoPlus[™] range to choose from. There are also various sized BBQ modules to suit your preferred BBQ.

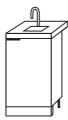
The AlfrescoPlus™ modules feature PVC panels which are impervious to water and won't crack, split or rot and AlfrescoPlus™ patented aluminium frames which make assembly easy for any DIYer. All modules come with a stunning

UV stabilised black acrylic quartz bench top finish and can be fitted with a choice of 3 different colour compact laminate doors. All fitted with high quality hardware, levelling legs and kicker panels.

ALFRESCOPLUS™ STORAGE, SINK AND FRIDGE MODULE KITS

SINGLE MODULE





SINGLE SINK CABINET

550mm W x Cabinet 580mm D +

ARCTIC WHITE APSSMW

CADET GREY

BLACK ONYX

*Top 730mm D x 925 </> 950mm H

APSSMG

APSSMB

SINGLE STORAGE CABINET 550mm W x Cabinet 580mm D +

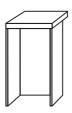
*Top 730mm D x 925 </> 950mm H ARCTIC WHITE APSDMW

I/N: 0119657 CADET GREY APSDMG I/N: 0119425 **BLACK ONYX** APSDMB I/N: 0119426



END PANELS x 2 22mm W x 730mm D x 915mm H

ARCTIC WHITE APCEP2PWHT I/N: 0119436 APCEP2PGRY I/N: 0119437 APCEP2PBLK I/N: 0119438



SINGLE FRIDGE CABINET 550mm W x Cabinet 580mm D + *Top 730mm D x 925 </> 950mm H

APSFM I/N: 0119658



I/N: 0119427

I/N: 0119428

I/N: 0119429

LPG VENT KIT x 2 420mm W x 150mm H

BLACK APLVK1 I/N: 0119439

DOUBLE MODULE

CADET GREY

BLACK ONYX



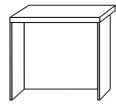
DOUBLE STORAGE CABINET

960mm W x Cabinet 580mm D + *Top 730mm D x 925 </> 950mm H

ARCTIC WHITE	APDDMW	I/N: 0119430
CADET GREY	APDDMG	I/N: 0119432
BLACK ONYX	APDDMB	I/N: 0119659



DOUBLE SINK CABINET 960mm W x Cabinet 580mm D + *Top 730mm D x 925 </> 950mm H



DOUBLE FRIDGE CABINET 960mm W x Cabinet 580mm D + *Top 730mm D x 925 </> 950mm H

30	ARCTIC WHITE	APDSMW	I/N: 0119433	APDFM	I/N: 0119660	
32	CADET GREY	APDSMG	I/N: 0119434			
59	BLACK ONYX	APDSMB	I/N: 0119435			

*NOTE: Tops on Single and Double modules are deeper than the cabinets to allow for hot and cold plumbing, electrical cords and drainage to run behind the outdoor kitchen when assembled. The legs on each module are designed to be adjusted for levelling.



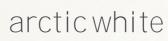
All modules come with a stunning UV stabilised black acrylic quartz bench top finish and can be fitted with a choice of 3 different colour compact laminate doors. All fitted with high quality hardware, levelling legs and kicker panels.

yourcolour




ACRYLIC QUARTZ BENCH TOP

Resistant to scratching, virtually zero porosity and highly resistant to aggressive chemicals, high temperatures and UV rays.



COMPACT LAMINATE

DOOR FINISHES



AlfrescoPlus™ have combined high quality materials expected by the chef in all of us. Clean surfaces that are nice to touch and resistant to all BBQ cooking methods that take place over years of use. Designed perfectly for busy gatherings, capable of creating spaces that make preparing food a pleasant experience that precedes the pleasure of sharing a meal with friends or family. These finishes represent beauty and solidity with easy, fuss free cleaning and what really matters is that you do not have to worry about scratches, stains or traces of heat. A simple wipe with a cloth is all it takes so you can spend more time entertaining

cadet grey

black onyx



HARDWARE INCLUSIONS - TAP, SINKS AND HANDLE



MIXER TAP GOOSENECK MATTE BLACK

Our AlfrescoPlus™ Matte Black WELS rated Mixer Tap gives your outdoor kitchen a modern, contemporary look and feel. The outdoor kitchen mixer tap is designed for full hands, the long spout enables you to use your elbow if you need to move the spout out of the way. The 360° swivel function makes this an efficient tap for your outdoor kitchen.



HANDLE BLACK, ERGONOMIC AND ELEGANT

ALFRESCOPLUS™ PRE-DESIGNED DIY OUTDOOR KITCHEN RANGE

The ultimate outdoor kitchen solution for your outdoor alfresco area

Our fabrications are second to none making your outdoor kitchen easy to measure, design and build.

EASY ASSEMBLY

Easy to follow step by step guides and online assembly videos, taking your DIY experience to the next level. The modules are supplied flat-packed, easy to transport and assemble. However you can always have an approved assembler do it for you.



Imagine, design and create.





MARKET LEADING APPLIANCES

An extensive range of market leading appliances – BBQs, Bar Fridges and a Rangehood are available – to make your dream outdoor kitchen a reality.

MODULE KITS - FLEXIBLE IN CONFIGURATION

There are single and double sink, fridge and storage modules in the range. And various sized BBQ modules to suit your selected BBQ. Your outdoor kitchen can be made as small or large as you like – depending on your area and budget.

BENCH TOPS AND DOORS

Beautifully finished black acrylic quartz bench top and compact laminate doors in 3 different colours – Arctic White, Cadet Grey or Black Onyx – designed especially for alfresco spaces.

AlfrescoPlus™ also feature soft closing doors.


FINISH ON A HIGH

Designer Tap, Sink and Door Handle hardware to complete your outdoor kitchen.

Selective range of colours and branded appliances that will suit every lifestyle.



Standard AS/NZS 3718 Certification IAPMO Model AQ56016YC Certificate WM022545 WELS Licence 1547 WELS Registration T30270 WELS Rating 4.5 Stars





CREATE YOUR KITCHEN

100% waterproof Australian owned and designed Market leading appliances UV resistant and durable.

WE HAVE YOU COVERED

Backed by our friendly customer service and guaranteed warranties.

We use quality materials and offer a 15 year structural warranty for your peace of mind*. You don't need to worry about a thing.












PLANNING AND DESIGNING YOUR NEW OUTDOOR KITCHEN

It's easy with our measurement and grid system

Start by: **MEASURING AND MARKING** your alfresco dimensions using this grid as a guide for the layout of your outdoor kitchen. Make sure you calculate accurate measurements of cabinets and end panels. Use the measurements of cabinets below.

Don't forget your end panels – these are the easiest components to forget when designing an outdoor kitchen but are necessary to really finish off your kitchen.





How It Works

It's as simple as 1,2,3! Follow the steps shown to purchase or order your product. If you need further advice, speak to a Team Member at the Special Orders Desk in-store.

1. Select The Product You Want

View the extensive range available in this brochure or online. Use the item number shown below to order your product.



2. Order At The Special Orders Desk After you have selected the product you want, take this brochure to the Special Orders Desk.

3. Collect Your Order Upon placing your order, your product will arrive

in 7–14 working days.

Ask us about Additional Services



OPTION

You can also opt to have your kitchen delivered and assembled. Contact the Special Orders Desk for a quote



I/N 0136175