







STEP 1

STEP 2

**MEASURE YOUR SPACE** 

**SELECT YOUR APPLIANCES** 



STEP 3

STEP 4

**CHOOSE YOUR CABINETS** 

**PICK YOUR COLOUR** 





## **ALFRESCOPLUS™ - THE OPTIONS ARE LIMITLESS**

Your AlfrescoPlus™ outdoor kitchen can be made as small or as large as you like - to suit your alfresco area and your budget.

### **ALFRESCOPLUS™ OUTDOOR BBQ KITCHENS**

The epitome of beauty and function rolled into one. We bring together market leading appliances, premium materials and award-winning services to make your Outdoor BBQ Kitchen more than just a dream.



## PRE-PACKAGED FLATPACK ALFRESCOPLUS™ DIY RANGE

The AlfrescoPlus™ Range makes it easy to get your outdoor BBQ kitchen setup. We've done the thinking for you, packing popular colour palettes with ready to go appliances making your install from start to finish achievable by the DIYer. The cupboard modules are all delivered in a flat pack form for easy transport.

## **ALFRESCOPLUS™ ALUMINIUM FRAME**

The AlfrescoPlus™ aluminium framing system provides the backbone of our outdoor kitchens. They harness the power of technological advances and engineering perfection, bringing together a patented cabinetry system that's unlike anything else on the market.

When combined with waterproof PVC panels, AlfrescoPlus™ aluminium extrusions join seamlessly, forming a rigid and robust cabinetry solution that is almost 4 times quicker to construct than traditional cabinetry.



### IMPORTANT INSTALLATION INFORMATION

- 1. It is recommended that your AlfrescoPlus<sup>™</sup> Outdoor Kitchen is assembled, installed and positioned wholly or partially under cover. This will protect the unit from the elements and generally keep it cleaner.
- 2. When positioning the outdoor kitchen, it must conform to both State and Australian Standards. i.e. open ventilation and also distance to combustible surfaces. Refer to your BBQ instruction manual for more details.
- 3. LPG Installations if you choose to run your selected BBQ on LPG, it is essential that when you install the BBQ into your AlfrescoPlus<sup>™</sup> Outdoor Kitchen, you check the ventilation of the gas cylinder in the cabinet. A ventilation kit must be installed and, depending on your configuration, the kit may need to be installed in the side, back or door of your BBQ cabinet module. Contact AlfrescoPlus<sup>™</sup> on 1300 174 876 for assistance.
- 4. Using alternative BBQs to those available as part of the AlfrescoPlus<sup>™</sup> offer If the BBQs that are available do not suit your needs or you already have a BBQ that you would like to install in your AlfrescoPlus<sup>™</sup> Outdoor Kitchen, please leave your details at the Bunnings Special Orders Desk and AlfrescoPlus<sup>™</sup> will contact you and endeavour to meet your needs and design requirements with a custom designed BBQ module. Alternatively, you can call AlfrescoPlus<sup>™</sup> on 1300 174 876 for assistance.



GASMATE PLATINUM III 6 BURNER BUILT IN BBQ WITH SIDE BURNER

BQ1080B - I/N: 3171291

1470mm W x 680mm D x 530mm H



MATADOR TITAN 4 BURNER BUILT IN BBQ WITH SIDE SEAR BURNER

894mm W x 727mm D x 577mm H



MATADOR BOSS 4 BURNER BUILT IN BBQ I/N: 3180787 892mm W x 632mm D x 551mm H



JUMBUCK COMET PLUS 4 BURNER BUILT IN BBQ

HS-18JCG401-GB - I/N: 0036335 820mm W x 510mm D x 481.5mm H



MATADOR SINGLE DOOR 118L - STANDARD BAR FRIDGE

MF118FVI - I/N: 3171041

505mm W x 505mm D x 850mm H



GASMATE PROFESSIONAL 120CM PRO OUTDOOR RANGEHOOD

GRHM - I/N: 3171294 1200mm W x 800mm D



MATADOR

MATADOR



BEEFEATER 1100S 5 BURNER BUILT IN BBQ BD16355 - I/N: 0123915

1006mm W x 580mm D x 525mm H



MATADOR TITAN 6 BURNER BUILT IN BBQ WITH SIDE SEAR BURNER

I/N: 3180876

1052mm W x 727mm D x 577mm H



MATADOR BOSS 6 BURNER BUILT IN BBQ I/N: 3180795

1052mm W x 632mm D x 551mm H




JUMBUCK COMET PLUS 6 BURNER BUILT IN BBQ

HS-18JCG601-GB - I/N: 0036337 1058mm W x 510mm D x 481.5mm H



MATADOR DOUBLE DOOR 228L - STANDARD BAR FRIDGE

MF228FVI - I/N: 3171042 905mm W x 505mm D x 850mm H



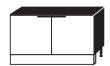
AlfrescoPlus™Includes the patented Air Flow Frame Technology System with every Outdoor Kitchen setup



AIRFLOW

## ALFRESCOPLUS™ PRE-PACKAGED, FLAT-PACKED MODULE RANGE

## **BBQ MODULE**



#### **BBQ CABINET MODULE - 885mm**

885mm W x 580mm D x 640 </> 660mm H

To Suit: • MATADOR TITAN 4B BBQ

MATADOR BOSS 4B BBQ

JUMBUCK COMET PLUS 4B BBQ

ARCTIC WHITE APBBM885W I/N: 0119411
CADET GREY APBBM885G I/N: 0119412
BLACK ONYX APBBM885B I/N: 0119413



#### **BBQ CABINET MODULE - 1075mm**

1075mm W x 580mm D x 640 </> 660mm H

To Suit: • BEEFEATER 1100S 5B BBQ

ARCTIC WHITE APBBM1075W I/N: 0119418
CADET GREY APBBM1075G I/N: 0119419
BLACK ONYX APBBM1075B I/N: 0119420



#### **BBQ CABINET MODULE - 1530mm**

1530mm W x 580mm D x 640 </> 660mm H

To Suit: • GASMATE PLATINUM III 6B BBQ

ARCTIC WHITE APBBM1530W I/N: 0119421
CADET GREY APBBM1530G I/N: 0119422
BLACK ONYX APBBM1530B I/N: 0119424



#### **BBQ CABINET MODULE - 1045mm**

1045mm W x 580mm D x 640 </> 660mm H

To Suit: • MATADOR TITAN 6B BBQ

MATADOR BOSS 6B BBQ

ARCTIC WHITE APBBM1045W I/N: 0119414
CADET GREY APBBM1045G I/N: 0119416
BLACK ONYX APBBM1045B I/N: 0119417



#### **BBQ CABINET MODULE - 1160mm**

1160mm W x 580mm D x 640 </> 660mm H

To Suit: • JUMBUCK COMET PLUS 6B BBQ

ARCTIC WHITE APBBM1160W I/N: 0124827
CADET GREY APBBM1160G I/N: 0124828
BLACK ONYX APBBM1160B I/N: 0124829



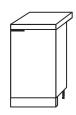
There are single and double sink, fridge and storage modules in the AlfrescoPlus<sup>TM</sup> range to choose from. There are also various sized BBQ modules to suit your preferred BBQ.

The AlfrescoPlus™ modules feature PVC panels which are impervious to water and won't crack, split or rot and AlfrescoPlus™ patented aluminium frames which make assembly easy for any DIYer.
All modules come with a stunning

UV stabilised black acrylic quartz bench top finish and can be fitted with a choice of 3 different colour compact laminate doors (details on page 12). All fitted with high quality hardware, levelling legs and kicker panels.

## ALFRESCOPLUS™ STORAGE, SINK AND FRIDGE MODULE KITS

## SINGLE MODULE



#### STORAGE CABINET

550mm W x Cabinet 580mm D + \*Top 730mm D x 925 </> 950mm H

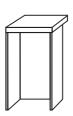
ARCTIC WHITE APSDMW I/N: 0119657
CADET GREY APSDMG I/N: 0119425
BLACK ONYX APSDMB I/N: 0119426



#### **SINK CABINET**

550mm W x Cabinet 580mm D + \*Top 730mm D x 925 </> 950mm H

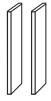
ARCTIC WHITE APSSMW I/N: 0119427
CADET GREY APSSMG I/N: 0119428
BLACK ONYX APSSMB I/N: 0119429



#### SINGLE FRIDGE CABINET

550mm W x Cabinet 580mm D + \*Top 730mm D x 925 </> 950mm H

APSFM I/N: 0119658



## **END PANELS x 2**

22mm W x 730mm D x 915mm H

ARCTIC WHITE APCEP2PWHT I/N: 0119436
CADET GREY APCEP2PGRY I/N: 0119437
BLACK ONYX APCEP2PBLK I/N: 0119438



#### **LPG VENT KIT x 2**

420mm W x 150mm H

BLACK APLVKI I/N: 0119439





#### STORAGE CABINET

960mm W x Cabinet 580mm D + \*Top 730mm D x 925 </> 950mm H

ARCTIC WHITE APDDMW I/N: 0119430
CADET GREY APDDMG I/N: 0119432
BLACK ONYX APDDMB I/N: 0119659



#### SINK CABINET

960mm W x Cabinet 580mm D + \*Top 730mm D x 925 </> 950mm H

ARCTIC WHITE APSDMW I/N: 0119433
CADET GREY APSDMG I/N: 0119434
BLACK ONYX APSDMB I/N: 0119435



## **DOUBLE FRIDGE CABINET**

960mm W x Cabinet 580mm D + \*Top 730mm D x 925 </> 950mm H

APDFM I/N: 0119660

\*NOTE Tops on Single and Double modules are deeper than the cabinets to allow for hot and cold plumbing, electrical cords and drainage to run behind the outdoor kitchen when assembled.

# STEP 4

All modules come with a stunning UV stabilised black acrylic quartz bench top finish and can be fitted with a choice of 3 different colour compact laminate doors (details on page 12). All fitted with high quality hardware, levelling legs and kicker panels.

# Pick your colour

## ACRYLIC QUARTZ BENCH TOP

Resistant to scratching, virtually zero porosity and highly resistant to aggressive chemicals, high temperatures and UV rays.



arctic white



cadet grey

black onyx

AlfrescoPlus™ have combined high quality materials expected by the chef in all of us. Clean surfaces that are nice to touch and resistant to all BBQ cooking methods that take place over years of use. Designed perfectly for busy gatherings, capable of creating spaces that make preparing food a pleasant experience that precedes the pleasure of sharing a meal with friends or family. These finishes represent beauty and solidity with easy, fuss free cleaning and what really matters is that you do not have to worry about scratches, stains or traces of heat. A simple wipe with a cloth is all it takes so you can spend more time entertaining

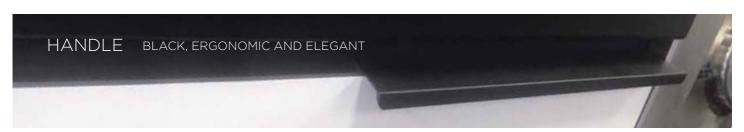


## **HARDWARE INCLUSIONS - TAP, SINKS AND HANDLE**



Our AlfrescoPlus™ Matte Black Mixer Tap gives your outdoor kitchen a modern, contemporary look and feel. The outdoor kitchen mixer is designed for full hands, the long spout enables you to use your elbow if you need to move the spout out of the way. The 360° swivel function makes this an efficient tap for your outdoor kitchen.





## ALFRESCOPLUS™ PRE-DESIGNED DIY OUTDOOR KITCHEN RANGE

The ultimate outdoor kitchen solution for your outdoor alfresco area

Our fabrications are second to none making your outdoor kitchen easy to measure, design and build.





Easy to follow step by step guides and online assembly videos, taking your DIY experience to the next level. The modules are supplied flat-packed, easy to transport and assemble. However you can always have an approved assembler do it for you.

Imagine, design and create.









## MARKET LEADING APPLIANCES

An extensive range of market leading appliances – BBQs, Bar Fridges and a Rangehood are available – to make your dream outdoor kitchen a reality.

## MODULE KITS - FLEXIBLE IN CONFIGURATION

There are single and double sink, fridge and storage modules in the range. And various sized BBQ modules to suit your selected BBQ. Your outdoor kitchen can be made as small or large as you like - depending on your area and budget.

#### **BENCH TOPS AND DOORS**

Beautifully finished black acrylic quartz bench top and compact laminate doors in 3 different colours - Arctic White, Cadet Grey or Black Onyx - designed especially for alfresco spaces.

AlfrescoPlus™ also feature soft closing doors.

## **FINISH ON A HIGH**

Designer Tap, Sink and Door Handle hardware to complete your outdoor kitchen.

Selective range of colours and branded appliances that will suit every lifestyle.









#### **CREATE YOUR KITCHEN**

100% waterproof Australian owned and designed Market leading appliances UV resistant and durable.

## **WE HAVE YOU COVERED**

Backed by our friendly customer service and guaranteed warranties.

We use quality materials and offer a 15 year structural warranty for your peace of mind\*. You don't need to worry about a thing.



## AlfrescoPlus™







SINGLE MATADOR



BBQ CABINET


## PLANNING AND DESIGNING YOUR NEW OUTDOOR KITCHEN

It's easy with our measurement and grid system

Start by: MEASURING AND MARKING your alfresco dimensions using this grid as a guide for the layout of your outdoor kitchen. Make sure you calculate accurate measurements of cabinets and end panels. Use the measurements of cabinets below - see page 10 for more cabinet details.

Don't forget your end panels - these are the easiest components to forget when designing an outdoor kitchen but are necessary to really finish off your kitchen.

## 3m x 5m



## **BBQ MODULES**

**BBQ CABINET** MODULE 885mm

885mm W x 580mm D

**BBQ CABINET MODULE** 1045mm

1045mm W x 580mm D

**BBQ CABINET MODULE** 1075mm

1075mm W x 580mm D

**BBQ CABINET** MODUL F 1160mm

1160mm W x 580mm D

**BBQ CABINET MODULE** 1530mm

1530mm W x 580mm D

## **SINGLE MODULES**

SINGLE **STORAGE CABINET** 550mm W 730mm D

SINGLE SINK **CABINET** 550mm W x 730mm D

**DOUBLE** 

**CABINET** 

SINK

SINGLE **FRIDGE CABINET** 550mm W x 730mm D

**END PANELS** 22mm W x 730mm D

## **DOUBLE MODULES**

**DOUBLE STORAGE** CABINET

960mm W x 730mm D

960mm W x 730mm D

DOUBLE **FRIDGE CABINET** 

960mm W x 730mm D



## **How It Works**

It's as simple as 1,2,3! Follow the steps shown to purchase or order your product. If you need further advice, speak to a Team Member at the Special Orders Desk in-store.

## 1. Select The Product You Want

View the extensive range available in this brochure or online. Use the item number shown below to order your product.



## 2. Order At The Special Orders Desk

After you have selected the product you want, take this brochure to the Special Orders Desk.

## 3. Collect Your Order

Upon placing your order, your product will arrive in 7–14 working days.

## **Ask us about Additional Services**





#### **OPTION**

You can also opt to have your kitchen delivered and assembled. Contact **1300 174 876** for a quote



07/19