STORAGE BUILT TOUGH



Whatever your space, make it work for you with a Rack It garage system.

Rack It is specifically designed to fit into any space that requires a robust storage solution. Rack It is made up of Beams, Uprights, Shelves and Accessories. All are available in several heights, widths and depths making it highly versatile.

A componentry system, Rack It can be purchased individually or as an easy-to-build kit. There are unlimited configurations so you can add components over time to best suit your needs!

The Rack It system is available in 4 categories: 400kg, 1000kg, PRO and WALL. Depending on your storage requirements and work space, you'll be sure to find a configuration to suit you!

THE PERFECT INVESTMENT FOR YOUR GARAGE, SHED OR WORKSHOP



NO NUTS OR BOLTS NEEDED ONLY TOOL REQUIRED IS A MALLET



HEAVY DUTY STORAGE SYSTEM TO SUIT ANY SIZE OR SPACE

- Unique modular and expandable garage storage system.
- The 1000kg system is tested to hold an impressive 1000kg per shelf, for a total weight bearing of 4000kg!
- The 400kg system is tested to hold an impressive 400kg per shelf, for a total weight bearing of 1,600kg!
- · The most versatile storage system available
- · Easy and simple to assemble.
- · Click-in beams. No nuts or bolts required.
- · A range of accessories are available.
- Features individual locking pins to safely secure.
- · Relocatable take with you when you move.
- Long term storage investment add on components over time.



NOW RATED UP TO 1000KG PER SHELF

Equivalent to 50 x 20kg bags of cement

SUITABLE FOR COMMERCIAL OR DOMESTIC USE STRONGEST GARAGE STORAGE ON THE MARKET

TOO MUCH STUFF AND TOO LITTLE SPACE?

WHERE DO I START?

Rack It systems are flexible, scalable and easy to install. Our garage system suits your needs, small or large.

STEP 1: Plan and measure up your space. Identify your needs and tidy up the area. Think about places to store your items. Group like-items together e.g. automotive, gardening and recreation. Prioritise your items. Frequently used items to be placed at the front.

STEP 2: Choose the right system and accessories. Select from the 400kg or 1000kg system, shelving type, work bench and whether hooks are required.

STEP 3: Refer to our Buying Guide for available components and check list on pages 14-17. Remember you can always add to your Rack It system later.

STEP 4: Follow our easy instructions on page 19 and on our website.



TIP

Rack It is the widest garage racking system on the market, allowing you to park your car and use the often wasted space above your car bonnet.



RACK (IT &

THE ULTIMATE IN FLEXIBILITY

Rack It 400kg is specifically designed to fit into any space that requires a robust storage solution. Rack It 400kg is made up of Beams & Uprights and is available in several sizes making it highly versatile.

Uprights are available in 4 heights, 2 depths and Beams come in 4 widths to suit your available space.

Easy to assemble. Just the system components and a rubber mallet is required.

Assembled units can be joined together to fit out your entire garage with a choice of wire or timber shelving. A large range of accessories are also available, such as Single & Double Hooks and Sliding Drawers.











^{*} All tests were conducted independently via a third party laboratory under a controlled testing environment.



THE EASIEST TO INSTALL

AND THE STRONGEST RACKING SYSTEM ON THE MARKET

Rack It 1000kg is rated to hold up to 1000kg per shelf when evenly distributed with shelf support braces.


Uprights are available in 3 heights and Beams come in 4 widths to suit your available space.

Rack It 1000kg is available in a black powder coat finish.











* All tests were conducted independently via a third party laboratory under a controlled testing environment.

HOW DO I DECIDE WHETHER TO PURCHASE A 400KG OR 1000KG SYSTEM?

Decide on what you are storing and the required weight and depth of shelving.

400KG SYSTEM

The 400kg range has a shelf depth of **430mm** and **530mm**. The system is suited for the DIY user for their garage, tool shed or workshop.



1000KG SYSTEM

The 1000kg system shelving has a **640mm** depth. The system is ideal for the serious DIY user or for commercial purposes.



Both the 400kg and 1000kg systems are tested to hold an impressive 400kg and 1000kg per shelf. Maximum weight bearing for each system is 1600kg and 4000kg respectively.

Extendable: Simply purchase multiple storage racks to meet your vast storage requirements.

APPLICATION GUIDE













*Available at your local Bunnings store.



PLAN YOUR RACK IT REQUIREMENTS

1. Measure your space. 2. Carefully select your components. See below chart to accurately plan your Rack It project.

BEAM SIZE	1 X BAY (WIDTH OF UNIT) 2 X BAYS (WIDTH OF UNIT)	
900MM BEAM	1000mm 900mm Beam + 2 Uprights TOTAL WIDTH = 1000mm (1 standalone unit)	1955mm ADD 900mm Beam + 1 upright (955mm) TOTAL WIDTH = 1955mm
1200MM BEAM	1300mm 1200mm Beam + 2 Uprights TOTAL WIDTH = 1300mm (1 standalone unit)	2555mm ADD 1200mm Beam + 1 upright (1255mm) TOTAL WIDTH = 2555mm
1500MM BEAM	1600mm 1500mm Beam + 2 Uprights TOTAL WIDTH = 1600mm (1 standalone unit)	3145mm ADD 1500mm Beam + 1 upright (1545mm) TOTAL WIDTH = 3145mm
1800MM BEAM	1900mm 1800mm Beam + 2 Uprights TOTAL WIDTH = 1900 mm (1 standalone unit)	3750mm ADD 1800mm Beam + 1 upright (1850mm) TOTAL WIDTH = 3750mm

*IMPORTANT: Braces are required to add strength and stability to your Rack It system.

3 X BAYS (WIDTH OF U	NIT)	4 X BAYS (WIDTH OF UNIT)		BRACES PER SHELF*
2910mm	ADD 900mm Beam + 1 upright (955mm) TOTAL WIDTH = 2910mm	3865mm	ADD 900mm Beam +1upright (955mm) TOTAL WIDTH = 3865mm	2
3810mm	ADD 1200mm Beam + 1 upright (1255mm) TOTAL WIDTH = 3810mm	5065mm	ADD 1200mm Beam + 1 upright (1255mm) TOTAL WIDTH = 5065mm	2
4690mm	ADD 1500mm Beam + 1 upright (1545mm) TOTAL WIDTH = 4690mm	6235mm	ADD 1500mm Beam + 1 upright (1545mm) TOTAL WIDTH = 6235mm	4
5600mm	ADD 1800mm Beam + 1 upright (1850mm) TOTAL WIDTH = 5600mm	7450mm	ADD 1800mm Beam + 1 upright (1850mm) TOTAL WIDTH = 7450mm	4



PLAN YOUR RACK IT REQUIREMENTS

1. Measure your space. 2. Carefully select your components. See below chart to accurately plan your Rack It project.

BEAM SIZE	1 X BAY (WIDTH OF UNIT)	2 X BAYS (WIDTH OF UNIT)	
900мм веам	1040mm 900mm Beam + 2 Uprights TOTAL WIDTH = 1040mm (1 standalone unit)	2015mm ADD 900mm Beam + 1 upright (975mm) TOTAL WIDTH = 2015mm	
1200MM BEAM	1340mm 1200mm Beam + 2 Uprights TOTAL WIDTH = 1340mm (1 standalone unit)	2605mm ADD 1200mm Beam + 1 upright (1265mm) TOTAL WIDTH = 2605mm	
1800MM BEAM	1940mm 1800mm Beam + 2 Uprights TOTAL WIDTH = 1940mm (1 standalone unit)	3815mm ADD 1800mm Beam + 1 upright (1875mm) TOTAL WIDTH = 3815mm	
2400MM BEAM	2540mm 2400mm Beam + 2 Uprights TOTAL WIDTH = 2540mm (1 standalone unit)	5005mm ADD 2400mm Beam + 1 upright (2465mm) TOTAL WIDTH = 5005mm	

*IMPORTANT: Braces are required to add strength and stability to your Rack It system.

3 X BAYS (WIDTH OF U	NIT)	4 X BAYS (WIDTH OF UNIT)		BRACES PER SHELF*
2990mm	ADD 900mm Beam + 1 upright (975mm) TOTAL WIDTH = 2990mm	3965mm	ADD 900mm Beam +1 upright (975mm) TOTAL WIDTH = 3965mm	2
3870mm	ADD 1200mm Beam + 1 upright (1265mm) TOTAL WIDTH = 3870mm	5135mm	ADD 1200mm Beam + 1 upright (1265mm) TOTAL WIDTH = 5135mm	3
5690mm	ADD 1800mm Beam + 1 upright (1875mm) TOTAL WIDTH = 5690mm	7565mm	ADD 900mm Beam + 1 upright (1875mm) TOTAL WIDTH = 7565mm	4
7470mm	ADD 2400mm Beam + 1 upright (2465mm) TOTAL WIDTH = 7470mm	9935mm	ADD 2400mm Beam +1 upright (2465mm) TOTAL WIDTH = 9935mm	6




HOW TO BUY: ONE TRIP CHECKLIST 🗸



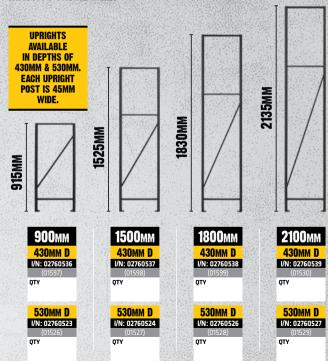
SELECT YOUR BEAMS

WIDTHS AVAILABLE: 900mm, 1200mm, 1500mm and 1800mm



STEP **SELECT YOUR UPRIGHT**

HEIGHTS AVAILABLE:





STEP 3 SELECT SHELVES

WIDTHS AVAILABLE: 900MM, 1200MM AND 1500MM

9MM MDF SHELF



SHELVES AVAILABLE IN DEPTHS OF 400MM & 500MM













WIRE SHELF





500MM D

I/N: 02760528

QTY

OTY











OTY

STEP 4 SELECT ACCESSORIES

DRAWER KIT 900MM (SUITS 430MM DEPTH ONLY)











TOTE RAIL



UPRIGHT SHELF (SUITS 430MM DEPTH ONLY)



I/N: 02760560

I/N: 02760558



SINGLE & DOUBLE HOOKS



I/N: 02760556

OTY



DOUBLE I/N: 02760557

OTY

HOOK PLATE (SUITS 430MM DEPTH ONLY)




HOOKS SOLD SEPARATELY



HOW TO BUY: ONE TRIP CHECKLIST

SELECT YOUR BEAMS

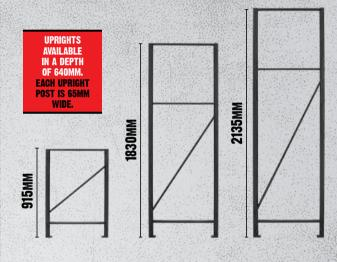
WIDTHS AVAILABLE: 900mm, 1200mm, 1800mm AND 2400mm



2400mm Beams - 6 Braces per shelf

STEP 2 SELECT YOUR UPRIGHT

HEIGHTS AVAILABLE:









STEP 3 SELECT SHELVES

WIDTHS AVAILABLE: 900MM, 1200MM




SHELVES AVAILABLE IN A DEPTH OF **600MM ONLY**





I/N: 02760508

OTY



* 2 X 900MM SHELVES REQUIRED FOR 1800MM BEAMS ** 2 X 1200MM SHELVES REQUIRED FOR 2400MM BEAMS

STEP 4 SELECT ACCESSORIES

DRAWER



PEGBOARD



I/N: 0027934 OTY

HOOKS SOLD SEPARATELY

HOOK PLATE



I/N: 02760420

HOOKS SOLD SEPARATELY

4PK CASTORS WITH BRAKES

(SUITABLE FOR 900MM **UPRIGHTS ONLY)**



Create a portable work hench with castor wheels.



I/N: 02760441 QTY

SINGLE & DOUBLE HOOKS









OTY

HOW TO BEST STORE YOUR HEAVY AND LIGHTWEIGHT ITEMS

1. RACK IT 400 system

Do not exceed 400 kg per shelf evenly distributed.

RACK IT 1000 system

Do not exceed 1000 kg per shelf evenly distributed.

Weight that is concentrated in the centre of the shelf will reduce the shelf capacity.

- 2. Load small, stable items on the top shelves. Heavier and bulkier items should be stored on the lower shelves. Load the unit by placing objects from bottom to top. This will ensure overall stability of the unit. Safety pins should be used at all times to prevent beams from lifting.
- **3.** Never climb or stand on the unit. Always use a ladder.
- 4. Not intended to be used by children.
- Do not alter the product in any way as it could compromise the performance of the unit as intended and will void all warranties.





THIS PRODUCT SHOULD BE ANCHORED TO THE GROUND OR WALL TO AVOID SERIOUS INJURY OR DEATH

To help avoid any serious injury or death, this product has been fitted with a ground mounting bracket to prevent toppling. We strongly recommend that this product be permanently fixed to the ground or wall. Fixing devices are not included since different surface materials require different attachments. Please seek professional advice if you are in doubt as to which fixing device to use. Check anchors regularly.

EASY ASSEMBLY can be built in minutes

The Rack It system is simple and easy to assemble. There are no nuts or bolts, only a rubber mallet is required.



SCAN QR CODE TO VIEW ASSEMBLY VIDEO



NO NUTS OR BOLTS NEEDED



First, measure the area you wish to install your Rack It unit. Stand the Uprights in position.



Insert the Beams front and back.



Tap the ends of each Beam with a mallet to secure.



Support Braces to be added to all Beam Lengths to reach the maximum weight rating.



Insert shelves between the Beams, dropping in from above.



Extend the unit by using additional Beams and by using the same Double Slotted Uprights.

RACK IT 3 A TOTAL STORAGE SYSTEM


The Rack It Pro range is designed to fit with the Rack It 1000kg system. You may also opt to purchase single items within the range to complement your garage or commercial storage needs.

With Rack It Pro, design, organise and keep your workspace tidy - install cabinets below your workbench, fit overhead cabinets above your pegboard, and place drawers and cabinets on top of the other.

Use your imagination the options are endless!

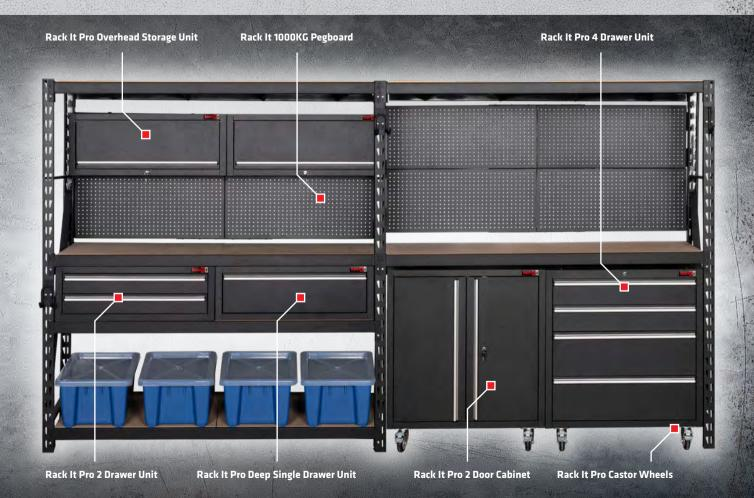
Turn your 1000kg Rack It Shelving into a Rack It Pro Storage System with drawers and cabinetry

Rack It Pro is designed to fit 900mm & 1800mm Beams.



Pictured above is the Rack It 1000kg shelving system. You can configure your 1800mm beam into either of the two Rack It Pro storage configurations using overhead cabinets, under bench drawers and pegboards. Alternatively you may like to start small and extend your storage over time.







A CUSTOMISABLE STORAGE SOLUTION TO SUIT YOUR WORKSPACE



Lockable cabinets and drawers



Smooth operation drawer runners



Utilise the Peg Board to organise tools



Pneumatic gas struts on overhead cabinet



Maximise space by attaching beams and hooks



Castor Wheels for easy movement







TOOLS REQUIRED: Screwdriver and Spanner





EXPAND YOUR 1000KG STRUCTURE INTO A PRO SYSTEM



2 DOOR CABINET

900mm W x 910mm H x 600mm D

- · 2 door cabinet with 2 height adjustable shelves
- · Lockable cabinet for secure tool storage (keys included)
- · Spring fix hinges for easy fitting and removal of doors I/N: 0027426

TOTAL LOAD RATING: 60KG





2 DRAWER UNIT 900mm W x 305mm H x 400mm D

- Holds up to 10KG per drawer
- · Big grip aluminium handles
- · High quality ball bearing drawer slides



4 DRAWER UNIT

900mm W x 910mm H x 600mm D

- · 2 deep drawers hold up to 20KG each and 2 shallow drawers hold up to 10KG each
- · Lockable unit for secure tool storage
- Unit can be placed on heavy duty castor wheels for a mobile storage solution

TOTAL LOAD RATING: 60

I/N: 0027425





I/N: 0027429

DEEP SINGLE DRAWER UNIT 900mm W x 305mm H x 600mm D

- · 200mm deep drawer holds up to 20KG
- · High quality ball bearing drawer slides
- · Can be placed under a work bench for convenient storage





SCAN OR CODE TO VIEW RACK IT PRO OVERVIEW VIDEO







OVERHEAD STORAGE UNIT 900mm W x 380mm H x 240mm D

- · 2 shelves, 1 height adjustable and can hold up to 15KG
- · Lockable door for secure storage (keys included)
- Can be placed above a work bench for convenient storage



CASTOR SET 4PK



- · Castor wheels fit both cabinet and drawer units
- · 2 castors have brakes and are fitted with M8 rivet nuts
- 360 degree swivel action









HEAVY DUTY STORAGE

WITHOUT THE COMPROMISE OF SPACE!

The Rack It Wall Storage System allows you to maximise the usability of your space. Don't sacrifice your garage or commercial work zone to clutter or bulky racks.


Mount shelving to the walls of your garage or workspace and customise your look with a huge range of hooks, beams and accessories to suit your needs. Individually tested and approved to hold up to 100KG; store your tools, bikes, and clutter out of the way – it's heavy-

duty storage without the compromise of space.



Rack It Wall Starter Kit

Rack It Wall Add On Kit



Customise further with a wide range of bars, beams, hooks and other accessories.







EASY TO ADAPT TO YOUR SPACE AND LIFESTYLE



Organise your tools and stay tidy with the Peg Board



Save space by storing a number of items on the same hook



Expand your system with the Add On Kit



Hooks fit perfectly on the hook bar for reliable loading



A range of Hooks to support your needs



Whatever your needs - Rack It Wall has an option for you





DON'T SACRIFICE YOUR GARAGE TO CLUTTER

Rack It Wall storage system allows you to maximise the usability of your space. Don't sacrifice your garage or commercial work zone to clutter or bulky racks.





PLEASE NOTE:

* Total weight loading for the Rack It Wall Starter and Add On Kit must not exceed 100KG each, including items loaded onto hooks and other accessories. Adding such accessories does not increase weight loading capacity.

MAXIMISE YOUR SPACE TOTAL LOAD RATING: 100KG*

900MM ADD ON KIT

1030mm W x 1219mm H x 600mm D INCLUDES:

- 1x Rack It Wall Hang Track 900MM
- · 2 x Rack It Wall Brackets
- 2 x Rack It Wall Beam 900MM
- 2 x Rack It Wall Double Slot Wall Strips 1200MM

- I/N: 0057672 ОТУ
- . 1x Rack It Wall Wire
- 2 x Shelf Support Brace 600MM
- · Includes Plaster Board and Dyna Bolt fixings



TOTAL GOKG

TOTAL 25KG

900MM PEGBOARD

I/N: 0057660

Shelf 900 X 600MM

75MM SINGLE HOOK

I/N: 0057663

75MM DOUBLE HOOK

I/N: 0057665

125MM SINGLE HOOK

I/N: 0057664

TOTAL

125MM NARROW **DOUBLE HOOK**

I/N: 0057666

TOTAL **20KG** 125MM WIDE **DOUBLE HOOK**

I/N: 0057667 QTY

OTY

QTY

900MM

I/N: 0057661

HOOK BEAM

150MM NARROW **DOUBLE HOOK**

I/N: 0057668 QTY

20KG

FORWARD J HOOK

I/N: 0057669 QTY

SIDE J HOOK

I/N: 0057670

STRAIGHT SINGLE HOOK

I/N: 0057662

THE RACK IT **WALL HOOK** RANGE IS MADE FROM STEEL AND RUBBER COATED **FOR ADDED** STRENGTH!

STORAGE BUILT TOUGH

ITEM NO: 01909 SCAN QR CODE TO VIEW ASSEMBLY VIDEO **DISTRIBUTED BY:** Available at SUNNINGS warehouse ZENEXUS (AUS) PH: 1300 734 714 ZENEXUS (NZ) PH: 0800 443 058 RACK-IT.CO.NZ