



Modular Wardrobe Solutions

The ultimate in flexibility, allowing for seemingly endless configurations to solve your storage dilemmas. With several width and design options across 4 different heights, you can follow your inspiration - mix and match products to create a custom look and be the envy of your friends and family. Finally, for that extra feeling of luxury, add some colour – our stylish Beach and Storm colours will certainly add that "WOW" factor to any wardrobe.

Colours

Choice of 3 colours to suit your home's style. Visit multistore.com.au and view our style blogs for inspiration.







16mm Hard Wearing Melamine 10 Year Warranty **Brushed Metal Handles** Metal Safety Bracket and Hardware Kits Easy DIY Assembly Scratch & Stain Resistant

Ordering

Ordering is easy, once you have selected your sizes and colours visit Special Orders counter to complete.


If you are unsure how to measure visit our website for tips multistore.com.au

Disclaimer: Colours displayed are a guide only and have been matched as closely as possible to actual product. For accurate colour selection refer to colour samples available on request at Special Orders Desk.

Modular Wardrobe Solutions

Executive Range - 2000mm High

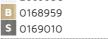
Designed to help you create the ultimate Walk In wardrobe. With more choice than any other range, we are sure you will be able to fulfil your dreams and create the ultimate storage solution for your home.

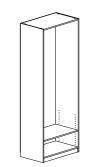


EXC-ST 2000H x 250W x 450D

1 Shoe Tower

W 2669930 B 0168959

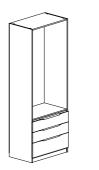




EXC-750 2000H x 750W x 450D

2 Hanging Rails





EXC-750H3 2000H x 750W x 450D

1 Hanging Rail

1 Fixed Shelf 2 Standard Drawers

1 Jumbo Drawer

W 2669936 B 0168973 S 0169021

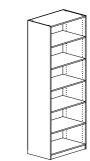


EXC-SHELF 2000H x 608W x 450D

4 Adjustable Shelves 1 Fixed Shelf

W 0027260 B 0168960

S 0169011



EXC-4B

2000H x 608W x 450D

2 Adjustable Shelves

4 Wire Baskets

W 0027263

B 0168961

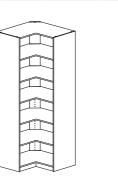
S 0169012

EXC-750HS EXC-750 Shelf 2000H x 750W x 450D 2000H x 750W x 450D

1 Hanging Raill 1 Fixed Shelf

W 2669933 B 0168968

S 0169017



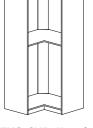
EXC-CNR 2000H x 800W x 450D

2 Adjustable Shelves 3 Fixed Shelves

W 0027266

B 0168974

S 0169022



4 Adjustable Shelves

1 Fixed Shelf

W 2669944

B 0168970

S 0169018

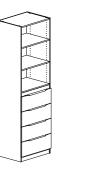
EXC-CNR-Hanging 2000H x 800W x 450D

2 Hanging Rails

W 2669931

B 0168975

S 0169023

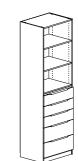


EXC-4J 2000H x 608W x 450D

2 Adjustable Shelves

W 0027261

B 0168962 s 0169013



2 Adjustable Shelves 4 Jumbo Drawers 3 Standard Drawers

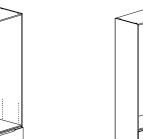
2 Jumbo Drawers

EXC-5C

2000H x 608W x 450D

W 0027262 B 0168964

S 0169015

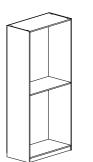


EXC-750H1 EXC-750H2 2000H x 750W x 450D 2000H x 750W x 450D

1 Hanging Rail 1 Jumbo Drawer

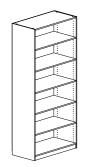
2 Standard Drawers **W** 2669934

W 2669935 B 0168971 B 0168972 **S** 0169019 S 0169020



EXC-900 2000H x 900W x 450D

2 Hanging Rails



1 Hanging Rail

1 Fixed Shelf

EXC-900 Shelf 2000H x 900W x 450D

4 Adjustable Shelves 1 Fixed Shelf

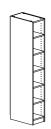
B 0175889 S 0175886

W 0175883 **W** 0175885 B 0175890 S 0175888

Modular Wardrobe Solutions

Classic Range - 1495-1650mm High

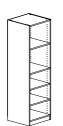
Designed around solving your Built In wardrobe storage dilemma, our classic range of wardrobes have been developed with height restrictions in mind - seamlessly slotting under most existing hat shelves in your wardrobe, practicality is key to this range.



Ultra ST 1495H x 250W x 430D

1 Shoe Tower

W 2669929 B 0168943 **S** 0168990

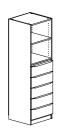


Ultra 715 1495H x 450W x 430D

4 Shelves

W 0027272

B 0168944 S 0168991

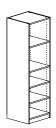


Ultra 515 1495H x 450W x 430D

1 Adjustable Shelf 5 Standard Drawers

W 0027273 B 0168945

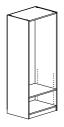
S 0168992



Maxi Ultra 715 1495H x 608W x 430D

4 Shelves

W 0027274 B 0168947 S 0168993



Maxi Ultra HS 1495H x 608W x 430D

1 Hanging Rail 1 Fixed Shelf

W 2669940

B 0168949 S 0168994



Compact Range – 330-1065mm High

LSD-330 330H x 608W x 430D

hide it away behind doors.

1 Jumbo Drawer

W 2669941 B 0168930 S 0168976



LSD-550 550H x 608W x 430D

2 Jumbo Drawers

W 0027268

B 0168931 S 0168977



Designed to organise the previously unused or unorganised space under your clothes, this range adds the finishing

touch and seamlessly integrates with the rest of your design. A popular use for them is freestanding as a bedside

table, or an additional set of drawers in the room – the stylish design and premium feel means you do not have to

550H x 608W x 430D

2 Pull Out Shelves

W 2668921 B 0168932

S 0168978



MSM-400J3 780H x 500W x 450D

3 Jumbo Drawers

W 0027269

B 0168934 S 0168981

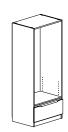


Maxi Ultra 450 745H x 608W x 430D

4 Standard Drawers

W 0027270



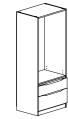


Maxi Ultra H1 1495H x 608W x 430D

1 Hanging Rail 1 Jumbo Drawer

W 2669937 B 0168950

s 0168996

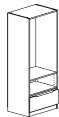


Maxi Ultra H2 1495H x 608W x 430D

1 Hanging Rail 1 Standard Drawer

1 Jumbo Drawer

W 2669939 B 0168952 S 0168999



Maxi Ultra HS2 1495H x 608W x 430D

1 Hanging Rail

1 Fixed Shelf 1 Jumbo Drawer

B 0177381



Maxi Ultra 315C

2 Standard Drawers

W 2669938

S 0168998

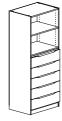


1495H x 608W x 430D

1 Adjustable Shelf

2 Jumbo Drawers

W 0027275 B 0168953 S 0169000



Maxi Ultra 515 1495H x 608W x 430D

1 Adjustable Shelf 5 Standard Drawers

W 0027276

0168954 S 0169003



3 Jumbo Drawers



EXB-5C

1035H x 608W x 450D

2 Jumbo Drawers

B 0168937 S 0168984



EXB-4J

1035H x 608W x 450D



EXC-Half 1035H x 800W x 450D

2 Shelves

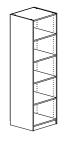
S 0168986



2 Jumbo Drawers

W 0027271

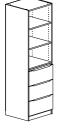




1650H x 500W x 450D

4 Adjustable Shelves

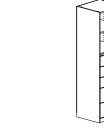
W 0027277 B 0168955 S 0169004



MSM-16J3 1650H x 500W x 450D

2 Adjustable Shelves 3 Jumbo Drawers

W 0027278 B 0177383 S 0177382

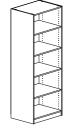


MSM C16 1650H x 500W x 450D

1 Adjustable Shelf 3 Standard Drawers 2 Jumbo Drawers

W 0027279 B 0168956

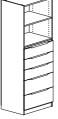




1650H x 608W x 450D

4 Adjustable Shelves

W 0027256 B 0168957 S 0169006



Maxi C16 1650H x 608W x 450D

1 Adjustable Shelf 3 Standard Drawers 2 Jumbo Drawers

W 0027257 B 0168958



S 0169007



Maxi 400J3 780H x 608W x 450D

W 0027259 B 0168936

S 0168983



3 Standard Drawers

W 0027264



4 Jumbo Drawers

W 0027265 B 0168938

S 0168985







Additional Accessories



Maxi CO6 1065H x 608W x 450D

3 Standard Drawers 2 Jumbo Drawers

W 0027258 B 0168941 S 0168989



2 SHELVES PACK 608W UNIT

W 2580512



STANDARD DRAWERS

W 2580513

FITS A 608W UNIT 140Hx550Wx400D



JUMBO DRAWERS FITS A 608W UNIT

200Hx550Wx400D

W 2580514



HANDLE 445L x 34W x 19H

0027267







More Solutions from Multistore



Built In Wardrobe Packs

Simplicity Redefined

A brand new range of easy to install, expertly designed wardrobe packages, that you can use on their own or combine to suit your space. All at prices you can't afford to ignore!





Custom Made Sliding Doors

Tidy Easy!

Complete your wardrobe with Custom Made Sliding Doors. Available in various colours. Can be made to fit any opening up to 4800mm wide and 1800-2400mm high



For further information on the above products visit Special Orders Desk or grab a brochure.

How It Works

It's as simple as 1,2,3! Follow the steps shown to purchase or order your product. If you need further advice, speak to a team member at the Special Orders Desk in-store.

1. Select The Product You Want

View the extensive range available in this brochure or online.

Use the number shown below to order your product online or in-store.



2. Order At The Special Orders Desk or Online

After you have selected the product you want, take this brochure to the Special Orders Desk or order online at bunnings.com.au

3. Get It Home

We Will Deliver

Delivery to your home or site can be arranged online or in-store when purchasing your products.

Pick-Up In-Store

If you decide to pick-up in-store and need help to get it home, you can:

- borrow a courtesy trailer
- hire a vehicle

Check with your local Bunnings store for availability.



Item Number:
9 326639 004617