

Create your space.





CONTENTS

Wardrobe Range Overview	3
Sliding Wardrobe Buying Process	s 4
Sliding Wardrobe	
Shopping Check List	6
Hinged Wardrobe Buying Proces	s 8
Hinged Wardrobe	
Shopping Check List	10
Walk-In Wardrobe Overview	12
Walk-In Wardrobe	
Shopping Check List	13
Built-In Wardrobe Overview	14
Built-In Wardrobe	
Shopping Check List	15
Product Support	16
Tools Required	17
Features & Benefits	18
Product Safety	19

Please Note:

Not all products are available in every store. Please see the Special Orders desk for further advice.



YOUR DREAM WARDROBE MADE EASY

The Flexi Storage Wardrobe is an easy to build wardrobe system.

Imagine having a space which is organised just the way you like it. We have you covered, with our DIY wardrobe program which is simple to assemble and install.

Choose from a stand alone Sliding wardrobe, Walk-in and Built-in unit as well as a Hinged wardrobe. All are designed to fit your space. Plus you can select your own internal accessories to fit out and customise your wardrobe.

TAKE A MOMENT TO READ OUR BROCHURE, WE HAVE YOU COVERED WITH SLIDING, HINGED, WALK IN OR BUILT IN WARDROBE OPTIONS.

WARDROBE SELECTION PROCESS

When thinking about your wardrobe requirements, you will need to think about what you wish to store and your overall space. With our Flexi Storage Wardrobe range we have the perfect solution.

SLIDING WARDROBE

Perfect for easy access to tight spaces, sliding doors provide a fresh clean look - you can make awkward spaces usable and functional. Plus our sliding door wardrobe is easy to assemble and install.



HINGED WARDROBE

The Hinged system is ideal for rooms where space is not an issue, connect two or more units together for an even larger storage opportunity. You will be sure to find an eye catching option for your space.



WALK-IN WARDROBE

A Walk-In Wardrobe provides space to display your most loved pieces. Offering a variety of units and configurations, maximise your wardrobe space to store clothes, shoes, bags and accessories all in one easy-to-build system.



BUILT-IN WARDROBE

Built-In units are an ideal fit inside your existing wardrobe cavity or recess. Shelves can be added and adjusted to virtually any position you like and the inclusion of drawers creates extra functional storage.







3 STEP BUYING PROCESS

BUYING MADE EASY...
IN 3 EASY STEPS YOU CAN DESIGN YOUR NEW
WARDROBE AND DECLUTTER YOUR SPACE.

When in store follow the 3 step packaging to select the right wardrobe components to build your dream wardrobe.

Also view our how to videos to guide you through the process of bringing your wardrobe to life! The Flexi Storage Wardrobe is an easy to build modular based wardrobe system.

Imagine having a space which is organised just the way you like it. We have you covered, with our DIY wardrobe system which is simple to assemble and install. Plus you can select your own internal accessories to fit out and customise your storage space.



Builds in its final resting place - no need to relocate or carry upstairs.





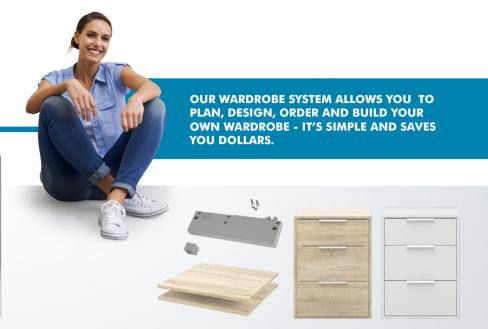


CHOOSE YOUR FRAME

Measure the available space for your wardrobe. Then select your frame.

Choose from 1200 or 1800mm widths. White or oak finish.

* All door fittings & Sliding Rail Track included in Frame Kit.



2

ADD DOORS

Next select the finish of your door. You can select from white, oak, high gloss white and a mirror finish.



ADD ACCESSORIES

Fit out your wardrobe with shelving. Timber shelves are sold in packs of 2. They are available in a white or oak finish.

Timber Drawer Inserts with soft closing hinges are sold individually and are available in a white or oak finish.

Soft Closing Devices for all sliding doors can be fitted discreetly for a smooth, soft and silent door close.









SLIDING WARDROBE 2 DOOR FRAME WHITE2189H x 1194W x 604D
FINELINE: 02583929 (01668)
BARCODE: 9341136016680

QUANTITY:



SLIDING WARDROBE3 DOOR FRAME WHITE
2189H x 1782W x 575D
FINELINE: 02583930 (01669)
BARCODE: 9341136016697

QUANTITY:



SLIDING WARDROBE DOOR WHITE2154H x 598W x 15D
FINELINE: 02583916 (01670)
BARCODE: 9341136016703

QUANTITY:



SLIDING WARDROBE DOOR OAK2154H x 598W x 15D
FINELINE: 02583917 [01671]
BARCODE: 9341136016710

QUANTITY:



SLIDING WARDROBE 2 SHELVES WHITE 18H x 570W x 538D

18H x 570W x 538D FINELINE: 02583920 (01674) BARCODE: 9341136016741

QUANTITY:



2 SHELVES OAK 18H x 570W x 538D

18H x 570W x 538D FINELINE: 02583926 (01681) BARCODE: 9341136016819

QUANTITY:



SLIDING WARDROBE 2 DOOR FRAME OAK2189H x 1194W x 604D
FINELINE: 02583932 (01679)
BARCODE: 9341136016796

QUANTITY:




SLIDING WARDROBE3 DOOR FRAME OAK
2189H x 1782W x 575D
FINELINE: 02583933 (01680)
BARCODE: 9341136016802

QUANTITY:



SLIDING WARDROBE DOOR HIGH GLOSS WHITE2154H x 598W x 15D
FINELINE: 02583918 (01672)
BARCODE: 9341136016727

QUANTITY:



SLIDING WARDROBE DOOR MIRROR2154H x 598W x 18D
FINELINE: 0095326 (02531)
BARCODE: 9341136025316

QUANTITY:



SLIDING WARDROBE SOFT CLOSING 3 DRAWER INSERT LARGE WHITE 752H x 570W x 530D FINELINE: 02583922 [01676] BARCODE: 9341136016765

QUANTITY:



SLIDING WARDROBE SOFT CLOSING 3 DRAWER INSERT LARGE OAK 752H x 570W x 530D FINELINE: 02583928 (01683) BARCODE: 9341136016833







SLIDING WARDROBE SOFT CLOSING DEVICE LEFT & RIGHT

57H x 175W x 13D FINELINE: 02583942 (01677) BARCODE: 9341136016772

QUANTITY:



SLIDING WARDROBE SOFT CLOSING DEVICE CENTRE

35H x 156W x 16D FINELINE: 02583925 (01678) BARCODE: 9341136016789

QUANTITY:





SLIDING WARDROBE HANGING RAIL

LENGTH: 565 FINELINE: 00064798 (01691) BARCODE: 9341136016918







2 STEP BUYING PROCESS

- IN 2 EASY STEPS YOU CAN DESIGN AND INSTALL YOUR WARDROBE
- IDEAL FOR LARGER ROOMS
- GREATER ACCESS TO CLOTHES AND OTHER ITEMS STORED

Hinged doors are ideal for larger rooms, as they allow maximum access to your wardrobe. Our hinged doors are available in a range of colours and finishes.

All hinged doors come with an aluminum handle. You can select your own internal accessories to fit out and customise your storage space.



Builds in its final resting place - no need to relocate or carry upstairs.







CHOOSE YOUR FRAME

Measure the available space for your wardrobe. Then select your frame.

Choose from 1200 or 1800mm widths. White finish.

* All door fittings & Hinges included in Frame Kit.

OUR RANGE OF HINGED WARDROBES COME IN A VARIETY OF STYLES, FINISHES AND COLOURS.



STEP 2

ADD DOORS

Next select the finish of your door. You can select from white, oak, high gloss white, classic and a mirror finish.





Quick ===)
To Assemble





HINGED WARDROBE 2 DOOR FRAME WHITE 2189H x 1194W x 575D FINELINE: 00064799 (01854) BARCODE: 9341136018547

QUANTITY:



HINGED WARDROBE 3 DOOR FRAME WHITE 2189H x 1782W x 575D FINELINE: 00064800 (01855) BARCODE: 9341136018554

QUANTITY:



HINGED WARDROBE DOOR WHITE 2124H x 596W x 15D FINELINE: 00064805 (01861) BARCODE: 9341136018615

QUANTITY:



HINGED WARDROBE DOOR OAK 2124H x 596W x 15D FINELINE: 00064802 (01857) BARCODE: 9341136018578

QUANTITY:



HINGED WARDROBE HANGING RAIL LENGTH: 565 FINELINE: 00064798 (01691) BARCODE: 9341136016918

QUANTITY:



You may wish to purchase soft close hardware for your Flexi Storage wardrobe doors to enable self closing and eliminate slamming.

They take minutes to install.



HINGED WARDROBE DOOR HIGH GLOSS WHITE 2124H x 596W x 15D FINELINE: 00064803 (01858) BARCODE: 9341136018585

QUANTITY:



HINGED WARDROBE DOOR MIRROR 2124H x 596W x 15D FINELINE: 00064804 (01859) BARCODE: 9341136018592

QUANTITY:




HINGED WARDROBE DOOR CLASSIC 2124H x 596W x 15D FINELINE: 00064801 (01856) BARCODE: 9341136018561











- CREATE A COORDINATED LOOK FOR ALL YOUR STORAGE ITEMS ON SHOW
- MANY DIFFERENT OPTIONS MELAMINE SHELVES, DRAWER UNITS AND HANG RAILS

Walk-In units allow you to maximise your area to store clothing, shoes and accessories in various layouts, making them easy to access and view.

Choose from a variety of drawer, hang or shelving configurations to create the ideal walk-in wardrobe storage solution.



Try to keep some consistency of lines throughout your wardrobe space. This ensures the space is visually pleasing – the repetition of drawer fronts and shelving is a good example of how to achieve this.




















WALK IN WARDROBE 1 HANG RAIL 2 SHELF UNIT WHITE

2000H x 606W x 480D FINELINE: 02583987 (01685) BARCODF: 9341136016857

QUANTITY:



WALK IN WARDROBE **6 SHELF UNIT** WHITE

2000H x 606W x 480D FINELINE: 02583988 (01686) BARCODF: 9341136016864

QUANTITY:



WALK IN WARDROBE 2 SHELVES WHITE

18H x 570W x 457D FINELINE: 02583990 (01688) BARCODE: 9341136016888

QUANTITY:



WALK IN WARDROBE **GLASS FRONT DRAWER ACCESSORY WHITE**

195H x 450W x 567D FINELINE: 00064797 [01693] BARCODE: 9341136016932

QUANTITY:



WALK IN WARDROBE HANGING RAIL

LENGTH: 565 FINELINE: 00064798 [01691] BARCODE: 9341136016918

QUANTITY:



WALK IN WARDROBE 4 DRAWER 3 SHELE UNIT WHITE

2000H x 606W x 480D FINELINE: 02583986 [01684] BARCODE: 9341136016840

QUANTITY:



WALK IN WARDROBE **6 SHELF CORNER UNIT WHITE**

2000H x 970/970W x 480D FINELINE: 02583989 [01687] BARCODE: 9341136016871

QUANTITY:



WALK IN WARDROBE MESH SHOE RACK **ACCESSORY WHITE** 60H x 560W x 588D

FINELINE: 00039740 [01860] BARCODE: 9341136018608

QUANTITY:



WALK IN WARDROBE MESH BASKET **ACCESSORY WHITE**

190H x 560W x 460D FINELINE: 00039739 (01730) BARCODE: 9341136017304





- UNITS CAN BE EASILY ASSEMBLED AND FITTED INTO YOUR WARDROBE CAVITY
- THE UNITS CAN BE STAND-ALONE STORAGE SOLUTIONS

Built-In units are ideal for fitting inside your Built-In wardrobe to create functional shelving and drawer storage space.

Our shelves can be adjusted to virtually any position you like. The inclusion of drawers enables you to create a custom wardrobe that works for you at an affordable price.



Try to maximise all the space you have by adding storage up to the ceiling. Use higher shelving and pigeon holes to store off-season clothing, travelling items or spare linen.







BUILT IN WARDROBE 4 DRAWER 3 SHELF UNIT WHITE

1588H x 506W x 400D FINELINE: 02583991 (01689) BARCODE: 9341136016895

QUANTITY:



BUILT IN WARDROBE 6 SHELF UNIT WHITE 1588H x 506W x 400D FINELINE: 02583992 (01690)

BARCODE: 9341136016901

QUANTITY:



Quick 🖘 To Assemble


















WE WANT TO MAKE SURE THAT EVERY CUSTOMER CAN DESIGN & INSTALL THEIR OWN WARDROBE, SO WE SET OUT TO MAKE THE WHOLE DIY PROCESS AS EASY AS POSSIBLE.

To help you through the installation process, we offer a wardrobe assembly library to guide you through the process of bringing your dream wardrobe to life!

We have easy to understand How To Videos that will step you through the assembly and installation. Please see our Support section on our website for further information and assistance.



Dresses and long coats need a long hanging space, while shirts, skirts and trousers need shorter hanging space. A good starting point is to allow a height of 940mm for short hanging space and 1880mm for long. The proportion of how much 'long' vs 'short' space needed will vary, but a minimum of a quarter of all hanging space devoted to long clothing is a good start.





TOOLS REQUIRED

OUR TOOLS AND HARDWARE CHECK LIST SHOW YOU WHAT TOOLS YOU'LL NEED FOR **EACH STAGE OF THE ASSEMBLY PROCESS.**



· Small spirit level (will allow you to determine if your floor is not level)



• Tape Measure (only required for measuring your available space)



Phillips Head Screw Drivers



- Rubber Mallet (to ensure you do not dent your wardrobe panels)



SCAN FOR ONLINE INSTRUCTIONAL VIDEO





FEATURES & BENEFITS



Unlike other wardrobe systems on the market requiring several people to assemble and lift into position, the unique and highly innovative Vertical Build System has lots of advantages.

Benefits

- · No heavy lifting once assembled.
- · Simple to assemble.
- Allows you to assemble your Sliding or Hinged wardrobe in your chosen location and in an upright position - no need to relocate or reposition.
- Utilises all available space; able to build around corners as well as fit against walls with ease.
- · Vertical Build applicable to the Sliding and Hinged Wardrobe Frames only.



SAFE CONNECTION improves safety, as the L bracket enables you to secure the wardrobe to the wall, preventing it from tipping over and injuring children and others. SAFE CONNECTION also stabilises the wardrobe, thus extending the life of the wardrobe.



Built-In and Walk-In units can be connected together.



The Flexi Storage Sliding, Walk-In, Hinged and Built-In Wardrobe range is designed to be modular and adaptable. You choose it all; the size, colour and style.

Select from a range of doors and accessories to suit your home, lifestyle, budget and needs, and know that as these change, components can be re-arranged, taken down, added to or moved.

BUILD IT SAFE

ALWAYS ENSURE YOU ANCHOR YOUR WARDROBE TO THE WALL. IT IS THE BEST WAY TO PREVENT TIP-OVER AND INJURY TO CHILDREN OR OTHERS. THE WALL FIXING ATTACHMENT IS AN INTEGRAL PART OF THE ASSEMBLY INSTRUCTIONS AND MUST BE INSTALLED.

- Avoid putting heavy and/or unstable items high on the wardrobe (that could be pulled off a high shelf)
- · Keep any power cords behind the wardrobe
- · Always discourage children from climbing up any furniture



THIS PRODUCT SHOULD BE PERMANENTLY ANCHORED TO THE WALL OR OTHER SUITABLE SURFACE TO AVOID SERIOUS INJURY OR DEATH.

THIS PRODUCT SHOULD BE PERMANENTLY ANCHORED TO THE WALL OR OTHER SUITABLE SURFACE TO AVOID SERIOUS INJURY OR DEATH. TO HELP AVOID ANY SERIOUS INJURY OR DEATH, THIS PRODUCT INCLUDES A FIXING BRACKET TO PREVENT TOPPLING. WE STRONGLY RECOMMEND THAT THIS PRODUCT BE PERMANENTLY FIXED TO THE WALL OR OTHER SUITABLE SURFACE. FIXING HARDWARE IS NOT INCLUDED SINCE DIFFERENT SURFACE MATERIALS REQUIRE DIFFERENT ATTACHMENTS. PLEASE SEEK PROFESSIONAL ADVICE IF YOU ARE IN DOUBT WHAT FIXING HARDWARE TO USE. REGULARLY CHECK YOUR FIXING DEVICE.





Create your space.



SCAN FOR ONLINE INSTRUCTIONAL VIDEO

AUS: flexistorage.com.au NZ: flexistorage.co.nz

DISTRIBUTED BY: ZENEXUS (AUS) PH: 1300 734 714 ZENEXUS (NZ) PH: 0800 443 058



Available at SUNNINGS warehouse

