

ASSISTED LIVING & AGED CARE BATHROOM PRODUCTS





evacare



Grab Rails

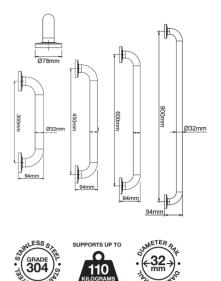
Evacare bathroom safety grab rails are designed and manufactured to comply with international standards ISO 17966:2016 and are suitable for assisted living and aged care installations. Grab rails can be installed horizontally, vertically or diagonally as is necessary for the install environment

4823021 Stainless Steel Plain 300mm 4823024 Stainless Steel Plain 450mm 4823027 Stainless Steel Plain 600mm 4823030 Stainless Steel Plain 900mm

4823022 Stainless Steel Knurled 300mm 4823025 Stainless Steel Knurled 450mm 4823028 Stainless Steel Knurled 600mm 4823031 Stainless Steel Knurled 900mm

4823023	Black Finish 300mm
4823026	Black Finish 450mm
4823029	Black Finish 600mm
4823032	Black Finish 900mm
0045405	White Finish 300mm

White Finish 300mm 8915185 8915187 White Finish 450mm 8915190 White Finish 600mm 8915192 White Finish 900mm

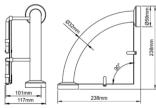


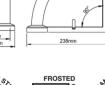
Evacare shelves and rails are designed for further safety in the bathroom combining functionality with the strength of a grab rail

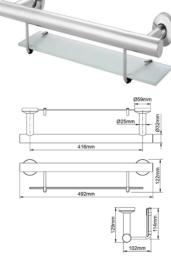
Grab Rail Shelves

4823034 Corner Shelf Grab Rail 4823035 Bath Shelf Grab Rail 492mm





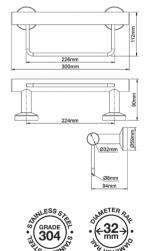




Towel Bail Grab Bail

4823037 Towel Rail Grab Rail 300mm 4823039 Towel Rail Grab Rail 600mm 4823040 Towel Rail Grab Rail 900mm

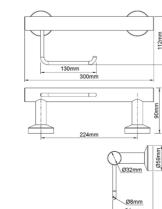




Grab Rail Toilet Roll Holder

4823036 Toilet Roll Holder Grab Rail 300mm







Hinged Grab Rail

Evacare grab rails are designed and manufactured to comply with ISO 17966:2016 and are suitable for assisted living and aged care installations.

4823033 Hinged Grab Rail 700mm



















evacare



The range of Evacare chairs, stools and accessories are suitable for assisted living and aged care bath/showering applications

Shower Chair

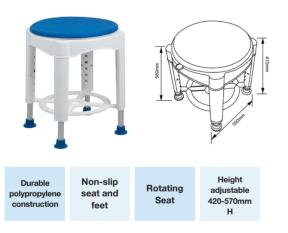
4823044 Freestanding Shower Chair



Integrated Non-slip Adjustable Quick Heavy duty . seat and height release handles and aluminium nd show feet legs backrest frame holde


Rotating Bath Stool

4823045 Rotating Bath Stool with Tray



Bathtub Step

4823050 Bathtub Step



- Durable Non-slip polypropylene EVA lining construction for safety
- Maximum weight 150Kg

420mm W 510mm L 105mm H

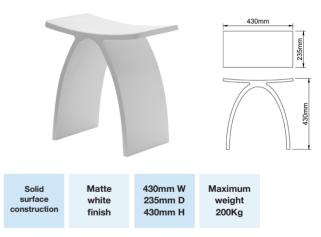
Assists stepping into and

out of the bath



Acrylic bathroom Stool

4823049 Matte White Acrylic Solid Surface Bathroom Stool



4823048 Bath Board

Assists safe transfer into and out of the bathtub.

Adjustable to suit most bath widths: Soap holder

evacare

Slide Shower Grab Rail

The Evacare Slide Shower with Grab Rail provides all the benefits of a conventional Slide Shower Rail with the extra benefit of solid Stainless Steel Grab Rail construction for additional support when showering



Raised Toilet seat

Attaches to existing toilet pans to enable easy transfer on and off the seat and is suitable for assisted living and aged living applications

4823051 Raised Toilet seat



Over-height Toilet

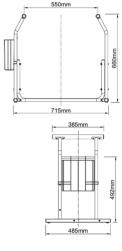
The over-height pan 470mm allows for easy transfer on and off the seat and is suitable for assisted living and aged living applications



Toilet Safety Rail

The Evacare Toilet Safety Rail is suitable for assisted living and aged care in providing support when lowering on and rising from toilet





390mm

285mm

Extended Tap Levers

Extended Tap lever handles can be fitted to existing mixer taps





4823059 Extended Lever handle 40mm

43mm =

45m



Customer Service Hotline - Telephone: 0800 744 794