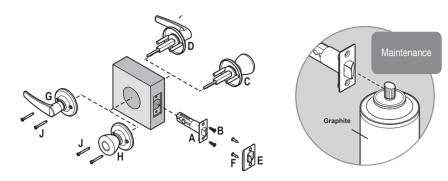
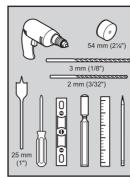
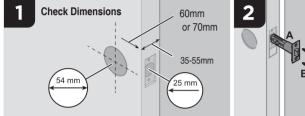


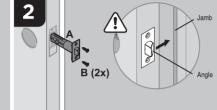
Knob/ Lever

Quick Installation Guide







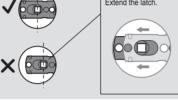


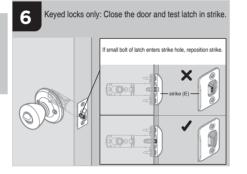


If the latch holes are centered in the door hole, no









NARNING: This manufacturer advises that no lock can provide complete security by itself. This lock may be defeated by forcible or technical means, or evaded by entry elsewhere on the property. No lock can substitute for caution, awareness of your environment, and common sense. Builder's hardware is available in multiple performance grades to suit the application.

5

In order to enhance security and reduce risk, you should consult a qualified locksmith or other security professional.

Any claim under this warranty must be made within 12 months of the date of purchase of the product. To make a claim under the warranty, take the product (with proof of purchase) to any Bunnings store(see www.bunnnings.com.au for store locations) Bunnings Group Ltd bears reasonable, direct, expenses of claiming under the warranty. You may submit details and proof to our store for consideration.

The warranty covers manufacturer defects in materials, workmanship and finish under normal use.

This warranty is provided in addition to other rights and remedies you may have under law: our goods come with guarantees which cannot be excluded under the Australian Consumer Law. You are entitled to replacement or refund for a major failure and to compensation for other reasonably foreseeable loss or damage. You are also entitled to have the goods repaired or replaced if the goods fail to be of acceptable quality and the failure does not amount to a major failure. The warranty excludes damage resulting from product misuse or product neglect. The warranty covers domestic use only

and does not apply to commercial applications.

This warranty is given by Bunnings Group Limited ABN 26 008 672 179, 16-18 Cato Street, Hawthorn East, Victoria 3123, e-mail: CustomerSupport@bunnings.com.au Or call our Customer Support Team - Ph.1800 797 586.

Very Important!

This entrance, privacy or passage knob/lever set is designed to suit either left or right hand opening doors.

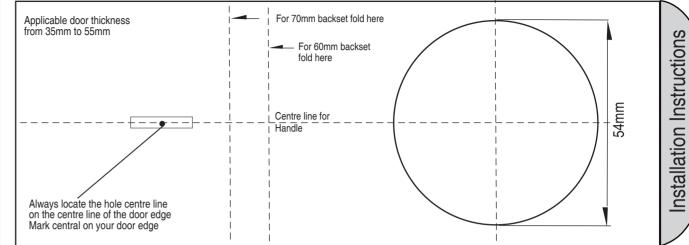
Please fasten all screws by hand and not an electric screw driver or drill, as over tightening is not recommended.

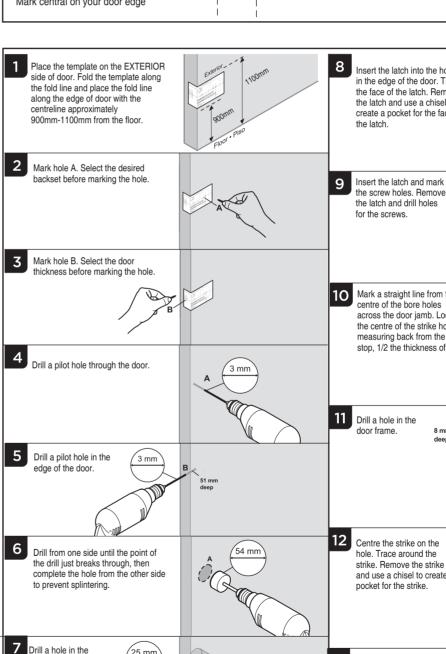


When assembling or installing this product wear protective gloves and evewear.

syneco

Drilling Instructions(if required)





edge of the door

