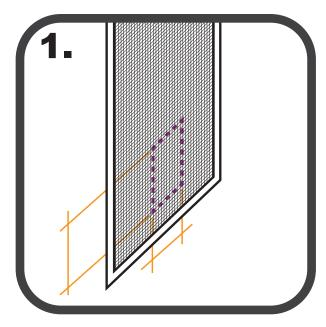
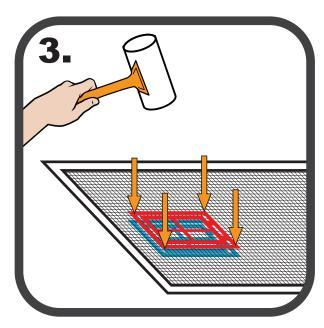


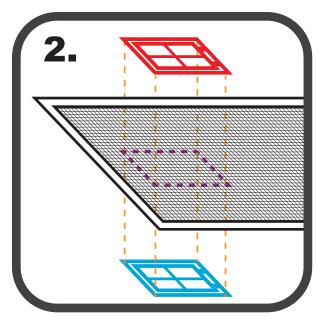
Flyscreen Pet Door Installation Instructions



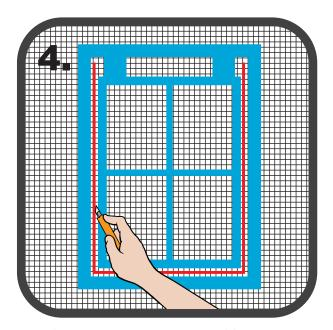
Measure and mark pet door position using masking tape or similar



Using a rubber mallet, gently tap interlocking door sides together over flyscreen



For installation ease, place door on flat surface & align pet doors sides



Using a sharp knife, cut along flap edge (red line) as shown above