Adjustable D.I.Y Shutters









Check out the EasyAS 'HOW TO CHECK MEASURE' video on our website

Visit easy-as.com.au or easy-as.co.nz



EASY D.I.Y INTERNAL PLANTATION SHUTTERS

Created by an industry leader known for quality and unsurpassed product innovation, **EasyAS** is proud to present the world's first **Adjustable D.I.Y Shutter** range.



AUSTRALIA

Call 1800 805 018

Visit easy-as.com.au

NEW ZEALAND

Call 09 666 3279

Visit easy-as.co.nz

OWN BEAUTIFUL INTERNAL SHUTTERS TODAY

Owning beautiful shutters in your home has never been easier with the **EasyAS** Adjustable D.I.Y Shutter range.

AS EasyAS 1, 2, 3



EasyAS Check Measure Inside Window Frame (Reveal Fit) only.



Complete the EasyAS Order Form in this brochure, then visit your nearest Bunnings Special Orders desk to finalise and pay for your shutters.



Once your shutters arrive at Bunnings, take your **EasyAS** Adjustable D.I.Y Shutters home, unpack and install.





MHY DILY?



The **EasyAS** Adjustable D.I.Y Shutter offers a modern and stylish look to your windows so you can add a personal touch of elegance to any room without the need to deal with builders or specialist installers - and at prices designed for any budget.

The **EasyAS** Adjustable D.I.Y Shutter offers an easy-to-care-for durable product that is quick and easy to install. Also, because you can install them yourself, you can install them at a time that suits you and your budget rather than having to install an entire house lot in one go at a time that suits the installer!

EasyAS Adjustable D.I.Y Shutters create warmth and beauty with the practical advantages of high-tech materials and design. From the traditional to the contemporary, you can express your style with our shutters.

Why not try installing one today - and once you realise how easy they are to install and how good they look we are sure you will be back for more in no time at all!



WHY EasyAS?



- 1. The world's ONLY adjustable D.I.Y internal shutter
- 2. Beautiful, durable, trusted quality with a 10 year manufacturer's warranty*
- 3. Frame adjusts by up to 20mm in either direction allowing the perfect fit every time; (note: frame is designed for inside window frame/reveal fit only)
- 4. The only plantation shutters that are suitable for ordering based on building plans
- 5. Flat packed for easy handling and transporting home

- 6. Easy 5 step installation no installation costs no power tools required^
- 7. The **EasyAS** Adjustable D.I.Y Shutter has an attractive satin finish, making them easy to clean and maintain
- 8. Has water resistant properties great for bathrooms and kitchens
- 9. The aesthetics of our custom size adjustable shutters match the standard size shutters perfectly
- They reduce heating and air conditioning costs and at the same time reduce outside noise

[^]Power tools are optional, but not required when fitted into internal wood window frame reveal fit.

^{*}Warranty is void if install application has been done on exterior of any building. Proof of purchase must be provided/registered.





Measure the inside of your window(s) frame across the width, height & depth as below.

STEP 1

Measure window inside width


Record the smallest measurement of the 3 (eg. Top, Middle or Bottom)

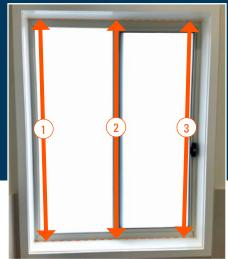
STEP 2

Measure window inside height

Record the smallest measurement of the 3 (eg. Left, Centre or Right) STEP 3

Measure window frame depth







NOTE: there needs to be **70mm depth minimum of complete clearance** from any obstacles, from the window frame edge. **Obstacles to look for**: Mullions, Locks, Window Handles, Winders, Storm Bars etc





Once you have measured your windows it is time to see if they are a STANDARD SIZE or a CUSTOM SIZE.

Regardless, the process is quick and easy. We have even included a PLAN YOUR SHUTTERS form on the last page of this brochure to assist in making the whole process as EasyAS 1,2,3!

AS EasyAS 1, 2, 3



Use the selection guide on the following page to identify standard size shutters.

use the custom size configuration guide to establish the layout required for your shutters.

For any non-standard size shutters you can

Ordering Options

- ✓ Bunnings Online
- ✓ Bunnings Specials Orders Desk

Ordering Option

Bunnings Specials Orders Desk



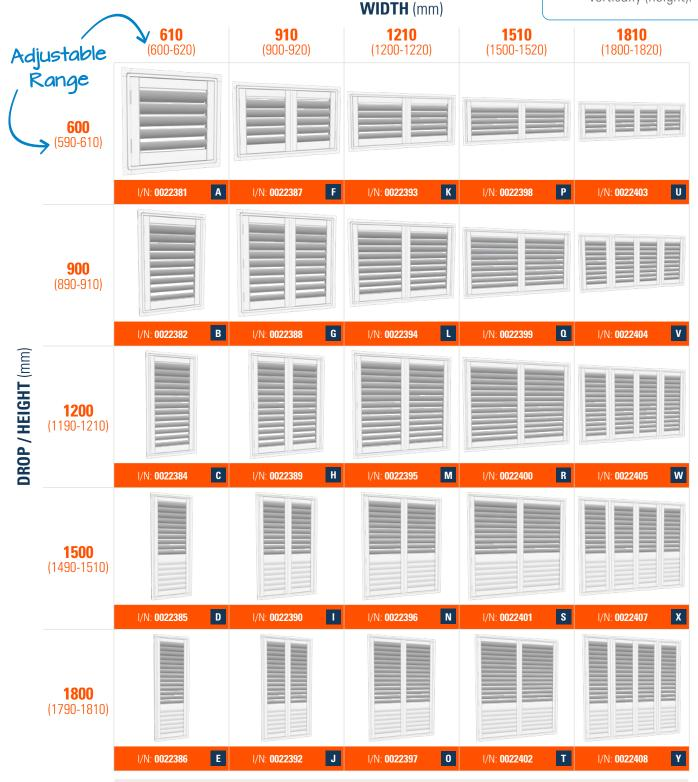


INSIDE WINDOW FRAME (REVEAL FIT) ONLY



✓ STANDARD SIZE

EasyAS Shutters can be adjusted up to 20mm horizontally (width) and vertically (height).



The product images shown are for illustration purposes only and may not be an exact representation of the product.



INSIDE WINDOW FRAME (REVEAL FIT) ONLY

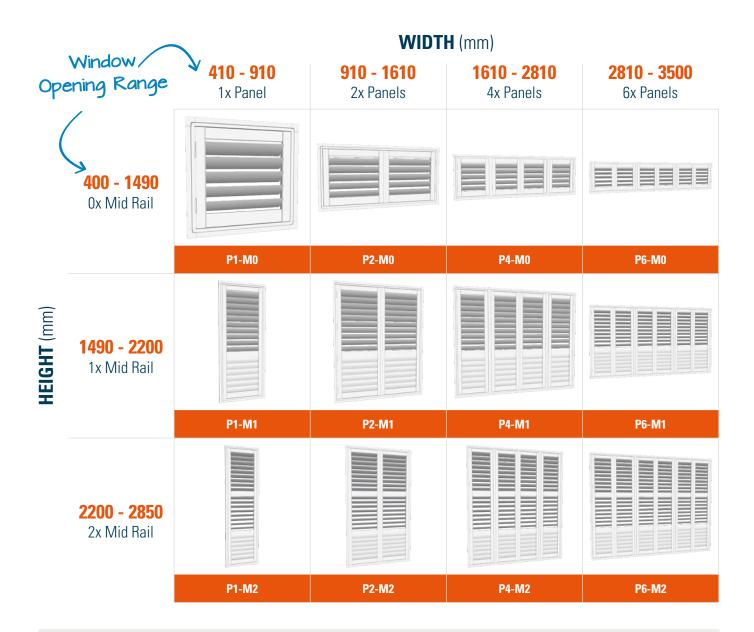


EasyAS Shutters can be adjusted up to 20mm horizontally (width) and vertically (height).

CUSTOM SIZE CONFIGURATION GUIDE

The layout of your custom size shutter will be based on the following configuration guide using the dimensions of your window opening.

CUSTOM SIZE I/N: **0077883**



If a **Mid Rail** is required it will be placed at 600mm from the base.

If a second **Mid Rail** is required it will be placed midway between the bottom mid rail and the top of the frame.

E ALSO AVAILABLE



EasyAS Sliding Shutters are the perfect product to fit to any internal sliding door. Designed to be sleek and unobtrusive, the slimline frame and tracking system is extremely easy to install. EasyAS Sliding Shutters are the perfect product to compliment EasyAS Adjustable Shutters for your windows.





EasyAS Aluminium Shutters are the perfect product to enclose any outdoor space, providing privacy and protection from the elements or the blades can be opened to provide airflow and allow the outside in. EasyAS Aluminium Shutters are manufactured in Australia using locally sourced aluminium with high quality powder coating and are suitable for internal or external applications.







PLAN YOUR SHUTTERS

FOLLOW THE & CHECK MEASURE INSTRUCTIONS

N.B - Check that there are no obstacles like locks, window handles, winders or storm bars that will interfere with the shutter.

Item	Window Name/Location	Width (mm)	Height (mm)	Clearance Depth (Minimum 70mm)
Х	Ensuite	912	598	72
1				
2				
3				
4				
5				
6				
7				
8				
9				
10				

Take this to the Special Orders desk to complete your order

Please note that standard size orders have a lead time of approximetly 7-14 working days and custom size orders have a lead time of approximately 40 working days.

DISCLAIMER: Custom size orders cannot be returned or amended. Please ensure all measurements provided are clear and accurate.

How It Works

It's as simple as 1,2,3! Follow the steps shown to purchase or order your product. If you need further advice, speak to a Team Member at the Special Orders Desk in-store.

1. Select The Product You Want

View the extensive range available in this brochure or online. Use the number shown below to order your product online or in-store.



2. Order at the Special Orders Desk or Online

After you have selected the product you want, take this brochure to the Special Orders Desk or order online at bunnings.com.au

Standard Sizes: Lead time approx 7–14 working days. Custom Sizes: Lead time approx 40 working days.

3. Get It Home

We Will Deliver

Delivery to your home or site can be arranged online or in-store when purchasing your products.

Pick-Up In-Store

If you decide to pick-up in-store and need help to get it home, you can:

- borrow a courtesy trailer
- hire a vehicle

Check with your local Bunnings store for availability.

Ask us about Additional Services









Features and Benefits

Construction

- Locked Mortise and Tenon Joint
- All corners mitered and joined with Hoffman key

Insulation Benefits

• Add a barrier layer between your glass and inside your house

Easy Care & Maintenance

Simply wipe with a damp cloth

Child Safe

• With no choking hazards

Air Flow

• Adjust the blades for direction of airflow

Light Control

Blades easily rotate to filter light. Split control adds flexibility of air flow, light filtration and privacy

Noise Control

• Because blades are not hollow (like some) this adds another layer to prevent outside noise

Add Value

- Real Estate Agents highlight plantation shutters when selling houses
- Can order shutters off house plans
- VOC Free/do not omit volatile organic compounds Certificate available
- Not affected by moisture or humidity
- Extruded from quality PVC
- Aluminium reinforced stiles & blades on all panels
- Frame adjusts by 20mm in either direction
- 10 Year Warranty

25 Standard EasyAS Shutter Sizes Available.

- Standard Shutters will be shipped from our QLD factory.
- Shipped within 48hrs

Custom EasyAS Shutters Available.

- Starts from 410mm(W) x 400mm(H) and go as large as 3500mm(W) x 2850mm(H).
- Lead time is approximately 40 working days.

How to Measure/How to Install

Videos on the Bunnings website as well the EasyAS 'YouTube channel'